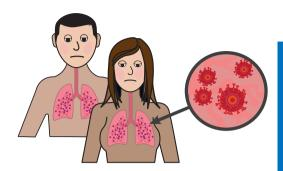
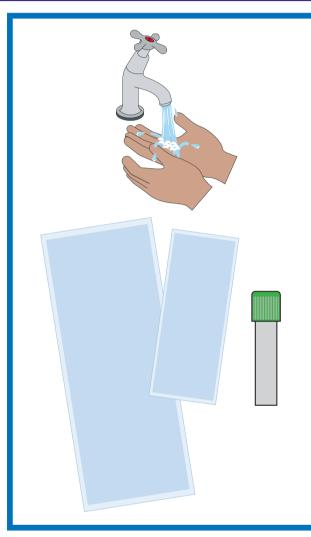


Coronavirus Home Test Kit



If you or someone you live with becomes poorly you can phone 119 for a Coronavirus test to do at home.



Wash your hands for **20 seconds** before you begin.


The home testing kit has

a cotton bud that is called a swab.

a small tube.

a small plastic envelope.

a large plastic envelope.



Look in a mirror, open your **mouth**, and stick out your **tongue**.

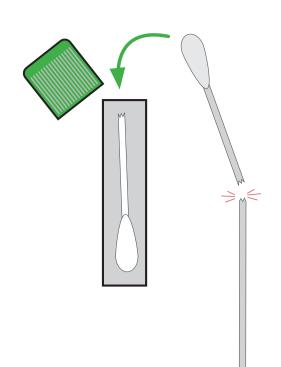
Wipe the soft tip of the swab around the

back of your throat for 10 seconds.



Put the **swab** inside of your **nostril** and gently wipe around the inside of your **nose**.

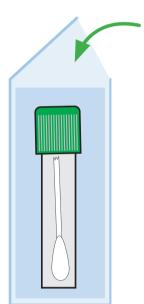
Do this again in the other nostril.



Step 1.

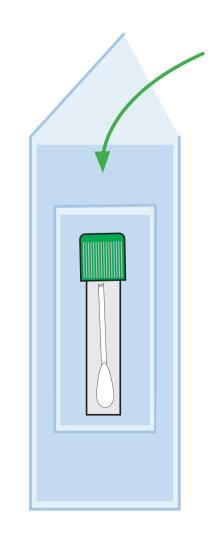
Put the soft **end of the swab** into the **small tube**.

Break the **plastic end off** so that the swab part stays in the **small tube** and throw the stick away.



Step 2.

Put the lid on the small tube and put it into the **small plastic envelope** and seal.




Step 3. Put the small plastic envelope in the large plastic envelope and seal.

Post the plastic envelope back.



Wash your hands again.



If you feel you are **getting worse** or if you are worried about your health contact **NHS 111** urgently.